



Cree[®] XLamp[®] XQ-E LEDs









PRODUCT DESCRIPTION

The XLamp® XQ-E LED family packs the lighting-class performance of the XP-E2 into a package that is 78 percent smaller. The compact XQ-E LED enables lighting manufacturers to significantly reduce the size and total cost of their LED luminaires, without sacrificing light output, efficacy or reliability.

The new XQ-E LEDs open up new design possibilities for a wide spectrum of lighting applications such as portable, indoor directional, architectural or vehicle lighting. The XQ-E's combination of consistent design across all configurations and its small size permit improved color mixing and optical control, compared to the larger XP-E2 LED.

FEATURES

- Cree's smallest lighting class
 LED: 1.6 X 1.6 X 1.44 mm
- Available in 70- and 80-minimum CRI white, blue, green, PC amber, red-orange & red
- 1 A maximum drive current
- Wide viewing angle: white 110°, blue, green & PC amber, 125°, red-orange & red 130°
- Reflow solderable JEDEC
 J-STD-020C compatible
- Unlimited floor life at
 ≤ 30 °C/85% RH
- RoHS-compliant
- UL-recognized component (E349212)



TABLE OF CONTENTS

Characteristics 2
Flux Characteristics - White 3
Flux Characteristics - Color 4
Relative Spectral Power
Distribution6
Relative Flux vs. Junction
Temperature 7
Electrical Characteristics8
Relative Flux vs. Current 9
Typical Spatial Distribution10
Thermal Design11
Reflow Soldering Characteristics .12
Notes13
Mechanical Dimensions14
Tape and Reel15
Packaging16



CHARACTERISTICS

Characteristics	Unit	Minimum	Typical	Maximum
Thermal resistance, junction to solder point - white, blue	°C/W		6	
Thermal resistance, junction to solder point - green	°C/W		9	
Thermal resistance, junction to solder point - PC amber	°C/W		8	
Thermal resistance, junction to solder point - red-orange, red	°C/W		5	
Viewing angle (FWHM) - white	degrees		110	
Viewing angle (FWHM) - blue, green, PC amber	degrees		125	
Viewing angle (FWHM) - red-orange, red	degrees		130	
Temperature coefficient of voltage - white	mV/°C		-2.3	
Temperature coefficient of voltage - blue	mV/°C		-3.3	
Temperature coefficient of voltage - green	mV/°C		-3.8	
Temperature coefficient of voltage - PC amber	mV/°C		-3.3	
Temperature coefficient of voltage - red-orange, red	mV/°C		-1.8	
ESD withstand voltage (HBM per Mil-Std-883D)- white, blue, green	V			8000
ESD classification (HBM per Mil-Std-883D) - PC amber, red-orange, red			Class 2	
DC forward current	mA			1000
Reverse voltage	V			5
Forward voltage (@ 350 mA, 85 °C) - white	V		2.9	3.25
Forward voltage (@ 350 mA, 25 °C) - blue	V		3.1	3.5
Forward voltage (@ 350 mA, 25 °C) - green	V		3.2	3.6
Forward voltage (@ 350 mA, 25 °C) - PC amber	V		3.1	3.5
Forward voltage (@ 350 mA, 25 °C) - red-orange, red	V		2.2	2.6
LED junction temperature	°C			150



FLUX CHARACTERISTICS - WHITE $(T_j = 85 \text{ °C})$

The following table provides several base order codes for XLamp XQ-E white LEDs. It is important to note that the base order codes listed here are a subset of the total available order codes for the product family. For more order codes, as well as a complete description of the order-code nomenclature, please consult the XLamp XQ Family LEDs Binning and Labeling document.

Color	CCT Range		Base Order Codes Min. Luminous Flux (lm) @ 350 mA			Calculated Minimum Luminous Flux (lm)** @ 85 °C		Order Code
	Min.	Max.	Group	Flux (lm) @ 85 °C	Flux (lm) @ 25 °C*	700 mA	1.0 A	
Cool White	5000 K	8300 K	R2	114	132	196	252	XQEAWT-00-0000-00000LEE1
Cool Wille	3000 K	6300 K	Q5	107	124	184	237	XQEAWT-00-0000-00000LDE1
70-CRI	3700 K	8300 K	R2	114	132	196	252	XQEAWT-00-0000-00000BEE1
White	3700 K 8300 K	6300 K	Q5	107	124	184	237	XQEAWT-00-0000-00000BDE1
	3700 K 5300 K		R2	114	132	196	252	XQEAWT-00-0000-00000LEE4
Neutral White		3700 K 5300 K	Q5	107	124	186	236	XQEAWT-00-0000-00000LDE4
			Q4	100	116	172	221	XQEAWT-00-0000-00000LCE4
			Q4	100	116	172	221	XQEAWT-00-0000-00000HCE7
80-CRI White	2700 K	3500 K	Q3	93.9	111	162	208	XQEAWT-00-0000-00000HBE7
			Q2	87.4	101	150	193	XQEAWT-00-0000-00000HAE7
	Warm 2700 K White		Q4	100	116	172	221	XQEAWT-00-0000-00000LCE7
		2700 K 3500 K	Q3	93.9	111	162	208	XQEAWT-00-0000-00000LBE7
			Q2	87.4	101	150	193	XQEAWT-00-0000-00000LAE7

Notes:

- Cree maintains a tolerance of $\pm 7\%$ on flux and power measurements, ± 0.005 on chromaticity (CCx, CCy) measurements and ± 2 on CRI measurements.
- Typical CRI for Cool White (5000 K 8300 K CCT) is 70.
- Typical CRI for Neutral White (3700 K 5300 K CCT) is 75.
- Typical CRI for Warm White (2700 K 3500 K CCT) is 80.
- Minimum CRI for 70-CRI White is 70.
- Minimum CRI for 80-CRI White is 80.
- * Flux values @ 25 °C are calculated and for reference only.
- ** Calculated flux values at 700 mA and 1 A are for reference only.



FLUX CHARACTERISTICS - COLOR ($T_j = 25$ °C)

The following table provides several base order codes for XLamp XQ-E color LEDs. It is important to note that the base order codes listed here are a subset of the total available order codes for the product family. For more order codes, as well as a complete description of the order-code nomenclature, please consult the XLamp XQ Family LEDs Binning and Labeling document.

	Domi	nant Wav	elength R	lange	Base Order Codes Min.		
Color	Mi	n.	Max.		Luminous Flux (lm) @ 350 mA		Order Code
	Group	DWL (nm)	Group	DWL (nm)	Group Flux (lm)		
					M2	39.8	XQEBLU-00-0000-000000201
Blue	В3	465	В6	485	К3	35.2	XQEBLU-00-0000-000000Z01
					K2	30.6	XQEBLU-00-0000-000000Y01

	Dominant Wavelength Range				Base Order Codes Min.																
Color	Mi	Min.		Max.		us Flux 350 mA	Order Code														
	Group	DWL (nm)	Group	DWL (nm)	Group Flux (lm)																
						G4		R2	114	XQEGRN-00-0000-000000E01											
Green	G2	520	G4	G4	G4		G4	G4	G4	C4	C4	G4	C4 535	G4	G4	525	535	G4 535	Q5	Q5 107 X	XQEGRN-00-0000-00000D01
Green	GZ	320							G4 333	G4 555	333	333	333	Q4	100	XQEGRN-00-0000-000000C01					
					Q3	93.9	XQEGRN-00-0000-00000B01														

Color	Color Bin	Min. Lumi	ler Codes nous Flux 350 mA	Order Code
		Group	Flux (lm) @ 25 °C*	
DC Ambox	Va	P4	80.6	XQEAPA-00-0000-00000901
PC Amber	Y2	Р3	73.9	XQEAPA-00-0000-00000801

Note: Cree maintains a tolerance of \pm 7% on flux and power measurements and \pm 1 nm on dominant wavelength measurements.



FLUX CHARACTERISTICS - COLOR ($T_1 = 25$ °C) - CONTINUED

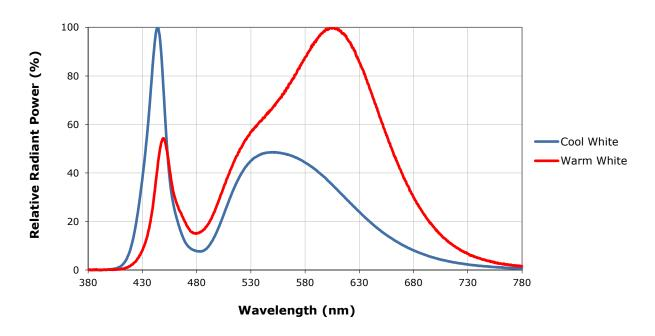
	Domi	nant Wav	elength F	lange	Base Order Codes Min.								
Color	Mi	n.	Max.		Luminous Flux (lm) @ 350 mA		Order Code						
	Group	DWL (nm)	Group	DWL (nm)	Group Flux (lm)								
				04			Q2	87.4	XQERDO-00-0000-000000A01				
Red-	03	610	04		04	04	04	O4 620	620	04 630	P4	80.6	XQERDO-00-0000-00000901
Orange	03	610				04 620	04 620		Р3	73.9	XQERDO-00-0000-00000801		
						67.2	XQERDO-00-0000-00000701						

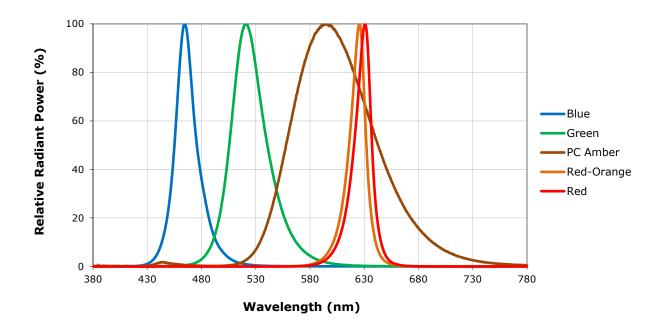
	Dominant Wavelength Range Base Order Codes Min.															
Color	Min.		Ma	ix.	Luminous Flux (lm) @ 350 mA		Order Code									
	Group	DWL (nm)	Group	DWL (nm)	Group Flux (Im)											
					R3 630	R3	R3 630		Р3	73.9	XQERED-00-0000-00000801					
Red	R2	620	R3	R3				D.O.	D2 620	D2	D.S	3 630	620	D2 620	P2 67.2	XQERED-00-0000-000000701
Red	K2	620						K3 630	.5 630	630	630		N4	62	XQERED-00-0000-000000601	
						N3	56.8	XQERED-00-0000-00000501								

Note: Cree maintains a tolerance of \pm 7% on flux and power measurements and \pm 1 nm on dominant wavelength measurements.



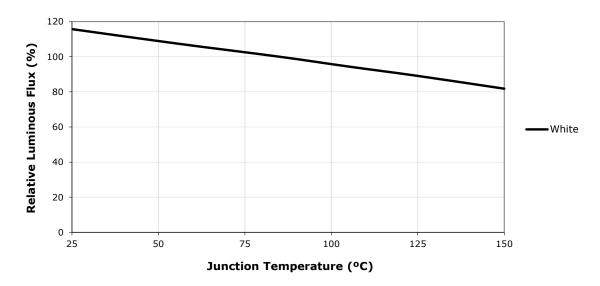
RELATIVE SPECTRAL POWER DISTRIBUTION

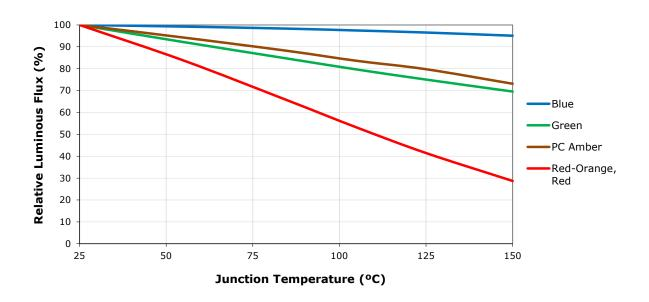






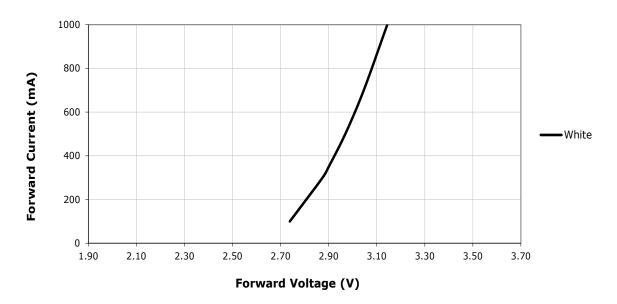
RELATIVE FLUX VS. JUNCTION TEMPERATURE ($I_F = 350 \text{ mA}$)



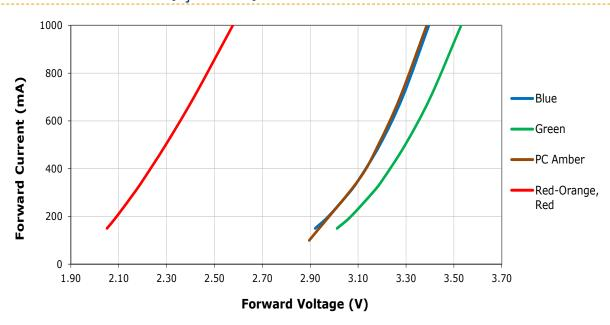




ELECTRICAL CHARACTERISTICS (T₁ = 85 °C)

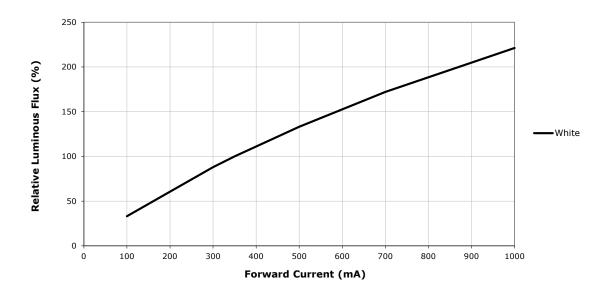


ELECTRICAL CHARACTERISTICS (T₁ = 25 °C)

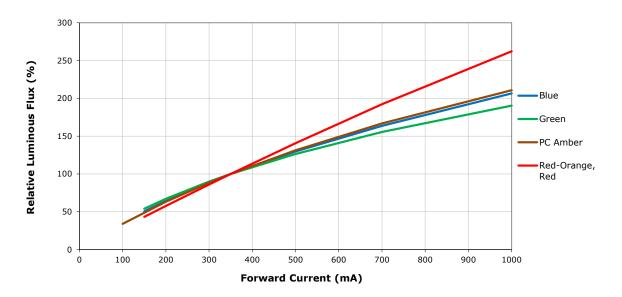




RELATIVE FLUX VS. CURRENT ($T_{j} = 85$ °C)

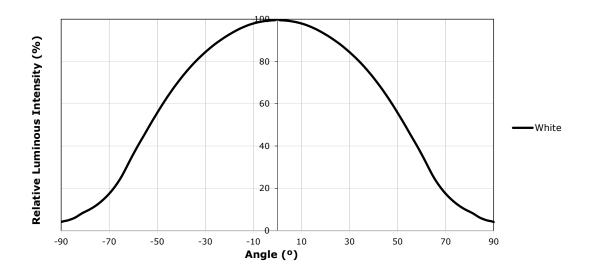


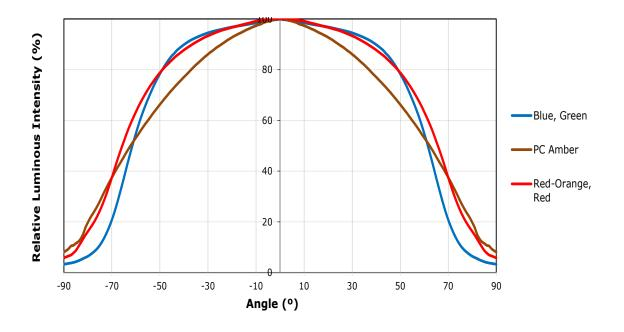
RELATIVE FLUX VS. CURRENT ($T_1 = 25$ °C)





TYPICAL SPATIAL DISTRIBUTION

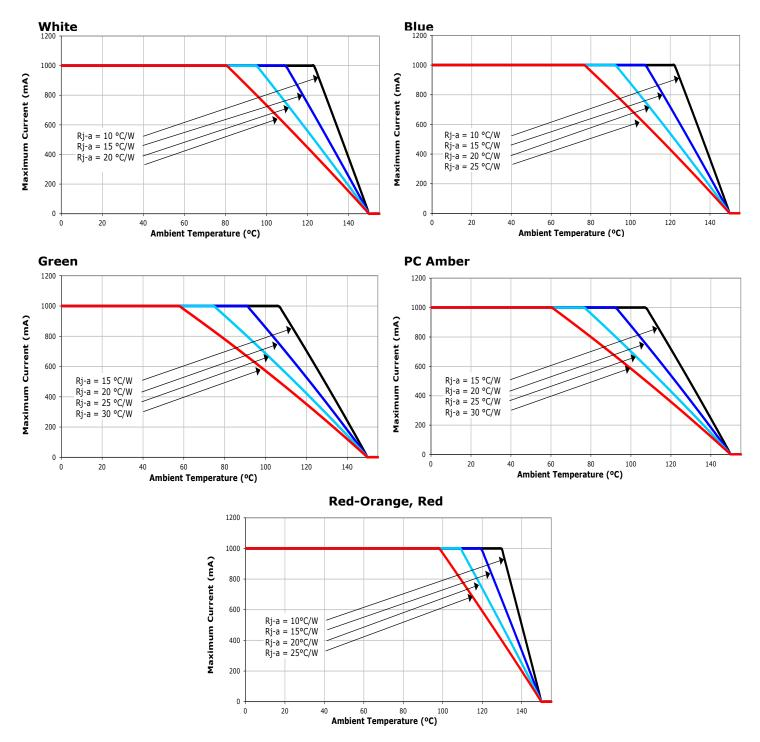






THERMAL DESIGN

The maximum forward current is determined by the thermal resistance between the LED junction and ambient. It is crucial for the end product to be designed in a manner that minimizes the thermal resistance from the solder point to ambient in order to optimize lamp life and optical characteristics.

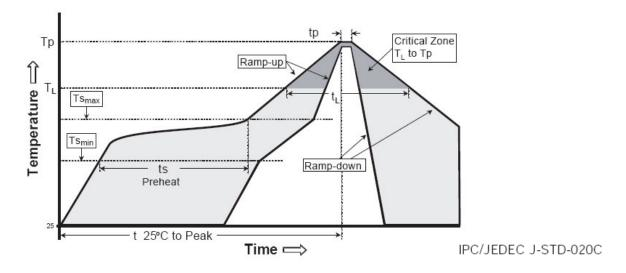




REFLOW SOLDERING CHARACTERISTICS

In testing, Cree has found XLamp XQ-E LEDs to be compatible with JEDEC J-STD-020C, using the parameters listed below. As a general guideline, Cree recommends that users follow the recommended soldering profile provided by the manufacturer of solder paste used.

Note that this general guideline may not apply to all PCB designs and configurations of reflow soldering equipment.



Profile Feature	Lead-Based Solder	Lead-Free Solder
Average Ramp-Up Rate (Ts _{max} to Tp)	3 °C/second max.	3 °C/second max.
Preheat: Temperature Min (Ts _{min})	100 °C	150 °C
Preheat: Temperature Max (Ts _{max})	150 °C	200 °C
Preheat: Time (ts _{min} to ts _{max})	60-120 seconds	60-180 seconds
Time Maintained Above: Temperature (T _L)	183 °C	217 °C
Time Maintained Above: Time (t _L)	60-150 seconds	60-150 seconds
Peak/Classification Temperature (Tp)	215 °C	260 °C
Time Within 5 °C of Actual Peak Temperature (tp)	10-30 seconds	20-40 seconds
Ramp-Down Rate	6 °C/second max.	6 °C/second max.
Time 25 °C to Peak Temperature	6 minutes max.	8 minutes max.

Note: All temperatures refer to topside of the package, measured on the package body surface.



NOTES

Lumen Maintenance Projections

Cree now uses standardized IES LM-80-08 and TM-21-11 methods for collecting long-term data and extrapolating LED lumen maintenance. For information on the specific LM-80 data sets available for this LED, refer to the public LM-80 results document.

Please read the Long-Term Lumen Maintenance application note for more details on Cree's lumen maintenance testing and forecasting. Please read the Thermal Management application note for details on how thermal design, ambient temperature, and drive current affect the LED junction temperature.

Moisture Sensitivity

In testing, Cree has found XLamp XQ-E LEDs to have unlimited floor life in conditions \leq 30 °C/85% relative humidity (RH). Moisture testing included a 168-hour soak at 85 °C/85% RH followed by 3 reflow cycles, with visual and electrical inspections at each stage.

Cree recommends keeping XLamp LEDs in their sealed moisture-barrier packaging until immediately prior to use. Cree also recommends returning any unused LEDs to the resealable moisture-barrier bag and closing the bag immediately after use.

RoHS Compliance

The levels of RoHS restricted materials in this product are below the maximum concentration values (also referred to as the threshold limits) permitted for such substances, or are used in an exempted application, in accordance with EU Directive 2011/65/EC (RoHS2), as implemented January 2, 2013. RoHS Declarations for this product can be obtained from your Cree representative or from the Product Documentation sections of www.cree.com.

UL Recognized Component

Level 1 enclosure consideration. The LED package or a portion thereof has not been investigated as a fire enclosure or a fire and electrical enclosure per ANSI/UL 8750.

Vision Advisory Claim

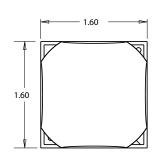
WARNING: Do not look at exposed lamp in operation. Eye injury can result. For more information about LEDs and eye safety, please refer to the LED Eye Safety application note.



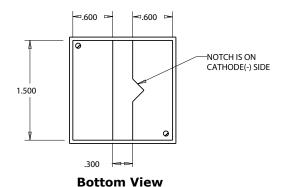
MECHANICAL DIMENSIONS

All dimensions in mm.

Measurement tolerances unless indicated otherwise: .xx = .25 mm, .xxx = .125 mm

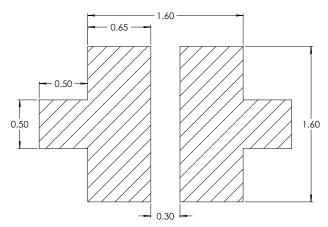


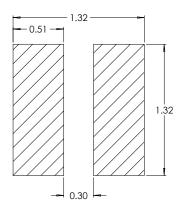
.063 - .063 R .936 - .063 Side View



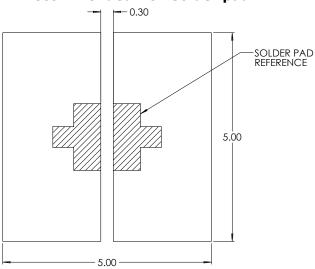
Top View

Measurement tolerance: .xx = .13 mm

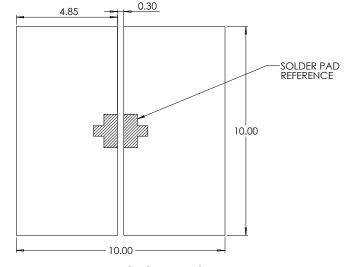




Recommended PCB solder pad



Recommended stencil opening



Recommended trace layout: MCPCB

Recommended trace layout: FR4

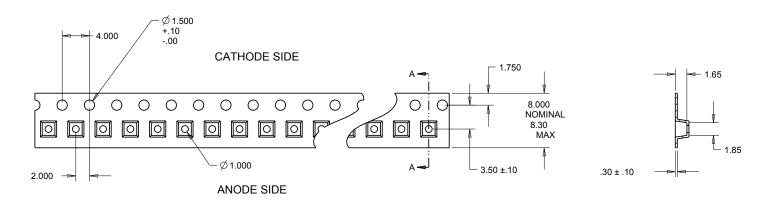


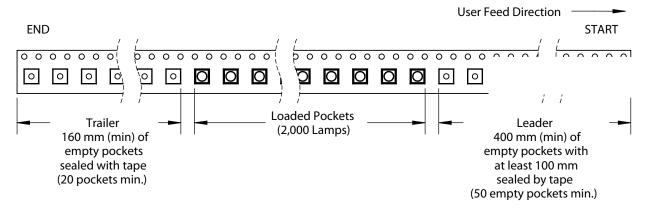
TAPE AND REEL

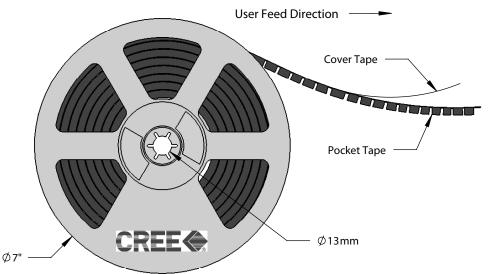
All Cree carrier tapes conform to EIA-481D, Automated Component Handling Systems Standard.

All dimensions in mm.

Measurement tolerances unless indicated otherwise: .xx = .25 mm, .xxx = .125 mm









PACKAGING

The diagrams below show the packaging and labels Cree uses to ship XLamp XQ-E LEDs. XLamp XQ-E LEDs are shipped in tape loaded on a reel. Each box contains only one reel in a moisture barrier bag.

Label with Cree Bin Code, Qty, Reel ID

Packaged Reel

